Responding to Welfare Reform - Carlisle summary

This summary provides data and headline analysis about the potential impact of welfare reform in Carlisle:

- There are 6,812 (13.9%) households in Carlisle with an annual income of less than £10,000; rates are above national levels
- 7,930 people of working age (16-64 years) in Carlisle are claiming some type of benefit; 1 in 4 claimants are aged 45-54 years
- 940 people are claiming unemployment related Universal Credit
- Youth unemployment rates are below national levels
- Almost 1 in 4 of residents in Carlisle have a long-term health problem or disability, just above the national average
- 837 residents are claiming Universal Credit (numbers are increasing likely reflecting the transition of UC)
- During the period October 2010 to March 2015, 2,810 claimants of employment & support allowance/incapacity benefit were re-assessed, of those 16% were deemed 'fit for work' (below national levels)
- 7,300 families are currently claiming child or working tax credits in the district (numbers are falling)
- Levels of child poverty are below national levels; 3,265 children (aged 0-19 years) are living in poverty
- Numbers of housing benefit claimants are falling (likely reflecting changes to criteria particularly relating to young people); 7,080 residents are claiming housing benefit, while 854 claimants have received a reduction against the spare room subsidy

Demography.					
Demography	Carlisle	Cumbria	National		
Males	52,800	245,300	26,773,200		
Females	55,300	252,600	27,543,400		
Total	108,000	497,900	54,316,600		
0-15	18,700	81,700	10,303,600		
16-64	67,600	303,000	34,475,400		
65+	21,700	113,200	9,537,700		
% Males	48.9%	49.3%	49.3%		
% Females	51.2%	50.7%	50.7%		
% 0-15	17.3%	16.4%	19.0%		
% 16-64	62.6%	60.9%	63.5%		
%65+	20.1%	22.7%	17.6%		
Source: Mid-Year Population Estimates, 2014, Office for Na	Source: Mid-Year Population Estimates, 2014, Office for National Statistics (ONS)				
Incapacity Benefits Reassessments - Outcomes of Wor	k Capability As	sessments			
	Carlisle	Cumbria	National		
Total caseload	2,810	12,700	1,192,410		
Fit for work (number)	430	1,970	216,020		
Fit for work (%)	16%	16%	19%		
Source: DWP, October 2010 to March 2015					

Universal Credit claimants caseloads (16-64 years)						
	Carlisle	Cumbria	National			
Total number of claimants	837	3,533	165,436			
Number of claimants 'in employment'	354	1,283	53,717			
Number of claimants 'not in employment'	481	2,250	111,717			
Source: DWP, January 2016						
Unemployment claimant count – Universal Credit or Jo (16-64years)	b Seekers Allowa	ance 'not in	employment'			
	Carlisle	Cumbria	National			
Number of claimants	940	4,875	622,550			
Claimant Rate (% of working age population)	1.4	1.6	1.8			
Youth Number of Claimants (aged 18-24 years)	215	1,220	167,465			
Youth Claimant Rate (% of population aged 18-24 years)	3.1	4.6	3.9			
Source: Office for National Statistics, February 2016						
Job Seekers Allowance claimants (16-64 years)						
	Carlisle	Cumbria	National			
Number of claimants	507	2,911	516,520			
Claimant rate (% of working age population)	0.7	1.0	1.5			
Youth number of claimants (aged 18-24 years)	50	405	87,000			
Youth claimant rate (% of population aged 18-24 years)	0.5	1.1	1.8			
Source: Office for National Statistics, January 2016						
Household Income						
	Carlisle	Cumbria	National			
Mean Household Income	31,516	31,792	36,447			
Median Household Income	25,238	25,332	28,696			
Number of households with an annual median income of	6.040	20.040				
less than £10k % of households with an annual median income of less	6,812	30,810	-			
than £10k	13.9	13.8	12.2			
Source: Paycheck Data, CACI, 2015						
House Price						
	Carlisle	Cumbria	National			
Mean House Price	£143,639	£167,071	£250,473			
Median House Price	£122,183	£139,877	£175,143			
Source: Streetvalue Data, CACI, 2015						
Benefit Claimants (working age client group (16-64years)						
	Carlisle	Cumbria	National			
	7,000	34,180	4,020,370			
Total Number	7,930	07, 100				
Total Number Total Rate	11.7	11.3	11.7			
			11.7 3,064,290			
Total Rate	11.7	11.3				

Benefit claimants - Disability Living Allowance					
	Carlisle	Cumbria	National		
All entitled cases	5,260	25,020	2,515,290		
16-64 years	3,000	12,830	1,388,890		
65+ years	1,790	9,770	777,430		
Source: Department for Work & Pensions, August 2015					
Benefit claimants – Personal Independence Payment					
	Carlisle	Cumbria	National		
PIP claims in Payment (by month)	1,585	6,027	490,852		
Source: Department for Work & Pensions, October 2015					
Benefit claimants – Employment Support Allowance/Inc	capacity Benefit				
	Carlisle	Cumbria	National		
Total claimants Number	4,800	19,480	2,070,760		
Total claimants Rate	7.1	6.4	6.0		
Source: Department for Work & Pensions, August 2015					
Families receiving Child or Working Tax Credit					
	Carlisle	Cumbria	National		
Families receiving Child or Working Tax Credit	7,300	29,900	3,604,300		
Families receiving Child Tax Credit element only	1,600	6,500	662,600		
Source: Department for Work & Pensions, December 2015					
Children, aged 0-15 years, in out-of-work benefit households					
	Carlisle	Cumbria	National		
Number of children	2,800	11,160	1,838,970		
Number of households	1,740	7,120	993,620		
Source: Department for Work & Pensions, May 2014					
Child Poverty (Children in low income families local me	asure)				
	Carlisle	Cumbria	National		
% children in poverty – All Children (0-19 years)	15.2%	13.8%	18.0%		
Number of children in poverty – All Children (0-19 years)	3,265	13,200	2,097,005		
Source: HMRC, August 2013					
Housing Benefit					
	Carlisle	Cumbria	National		
Number of housing benefit claimants	7,080	29,711			
Number of claimants receiving a reduction in HB against the 'spare room subsidy' indicator	854	4,296	-		
Source: Department for Work & Pensions, November 2015					
Benefit cap (capped households to date)					
	Carlisle	Cumbria	National		
Number of households	10	*29	19,681		
Source: Department for Work & Pensions, November 2015 (*statistical disclosure applied-may not sum)					

Benefit sanctions – JSA (by month)						
	Carlisle	Cumbria	National			
JSA sanctions – decision to apply a sanction	65	220	-			
Number of individuals 58 199 -						
Source: Department for Work & Pensions, December 2014						
Benefit sanctions – ESA (by month)						
Carlisle Cumbria National						
ESA related sanction decisions	7	68	-			
Number of individuals	6	24	-			
Source: Department for Work & Pensions, December 2014						

	Aug-13	Aug-14	Aug-15
Cumbria	13.0	12.3	11.3
Allerdale	14.0	13.3	12.2
Barrow	19.3	18.2	16.5
Carlisle	13.5	12.8	11.7
Copeland	15.7	14.8	13.5
Eden	7.9	7.5	6.9
South Lakeland	7.9	7.6	7.0
England	13.2	12.3	11.7

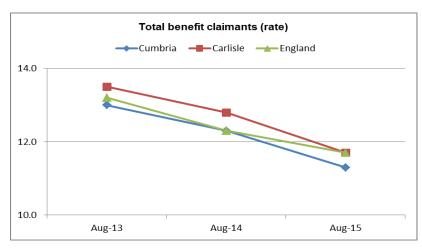
ESA/Incapacity benefit claimants (rate per working age pop 16-64 years)

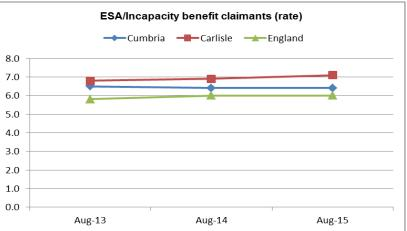
	Aug-13	Aug-14	Aug-15
Cumbria	6.5	6.4	6.4
Allerdale	6.8	6.7	6.7
Barrow	9.6	9.1	9.0
Carlisle	6.8	6.9	7.1
Copeland	8.0	7.7	7.5
Eden	4.1	4.0	4.0
South Lakeland	4.1	4.1	4.1
England	5.8	6.0	6.0

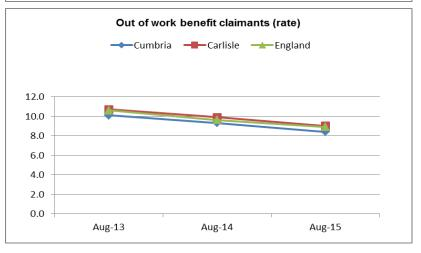
Out of work benefit claimants (rate per working age pop 16-64 years)

out of work borront claimants (rate per working age pep 10 or years)			
	Aug-13	Aug-14	Aug-15
Cumbria	10.1	9.3	8.4
Allerdale	10.9	10.0	9.0
Barrow	15.1	13.9	12.5
Carlisle	10.7	9.9	9.0
Copeland	12.2	11.3	10.1
Eden	5.8	5.3	4.9
South Lakeland	5.7	5.4	4.9
England	10.6	9.6	8.9

Page 5 of 6







Unemployment claimant count (rate per working age population 16-64 years)

	Feb-14	Feb-15	Feb-16
Cumbria	2.2	1.7	1.6
Allerdale	2.7	2.1	1.9
Barrow	3.6	3.1	2.9
Carlisle	2.3	1.5	1.4
Copeland	2.7	2.2	2.1
Eden	1.1	0.6	0.8
South Lakeland	1.1	0.7	0.7
England	2.9	2.0	1.8

Universal Credit claimants (number)

	Dec-15	Jan-16	Feb-16
Cumbria	3,139	3,292	3,384
Allerdale	720	771	799
Barrow	671	688	717
Carlisle	757	797	806
Copeland	548	576	578
Eden	155	159	161
South Lakeland	285	299	316
England	-	-	•

Child and Working Tax Credits (number)

	Dec-13	Dec-14	Dec-15
Cumbria	33,900	32,400	29,900
Allerdale	6,900	6,800	6,100
Barrow	5,500	5,200	4,900
Carlisle	8,300	7,900	7,300
Copeland	4,600	4,200	3,800
Eden	3,100	3,100	2,800
South Lakeland	5,600	5,300	4,900
England	3,849,100	3,738,000	3,604,300

Page 6 of 6

